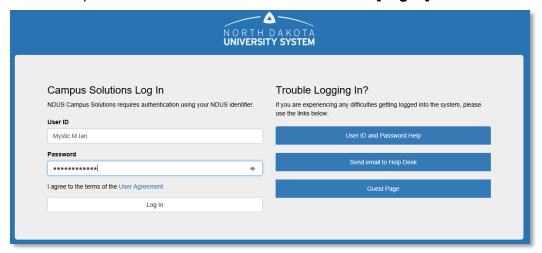


## CampusConnection Helpsheet Request Official Transcript

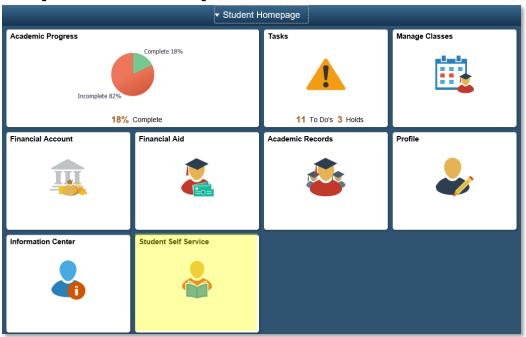
You will need a current email address and a debit/credit card.

- 1. Access CampusConnection.
- 2. Enter CampusConnection UserID and Password. Click [Log In].



## On your Student Homepage:

3. Click [Student Self Service] tile.

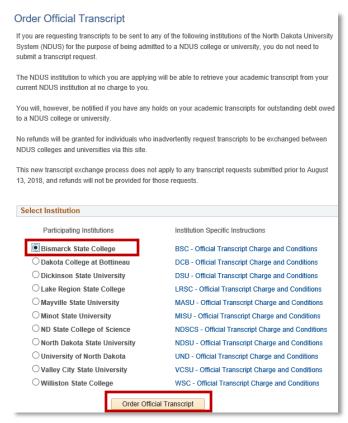


## On the left-side menu:


4. Select [Official Transcript Request].



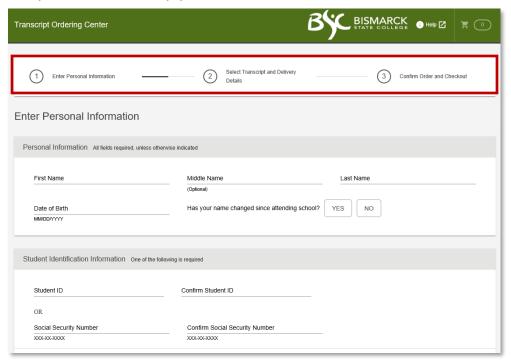
5. Select [Bismarck State College]. Click [Order Official Transcript].



6. Review School Notification, then select [Order Transcript(s)].



7. Complete the three step process.



For general ordering information as well as delivery and fee options, see <u>Official Transcript Ordering Service</u>.