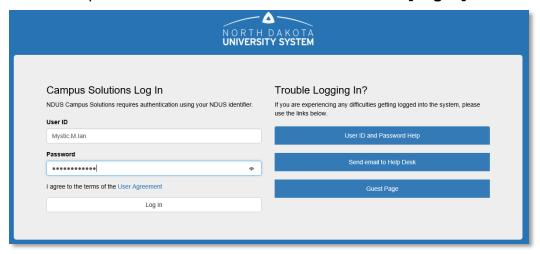


CampusConnection Helpsheet View Academic Advisor

- 1. Access CampusConnection.
- 2. Enter CampusConnection UserID and Password. Click [Log In].



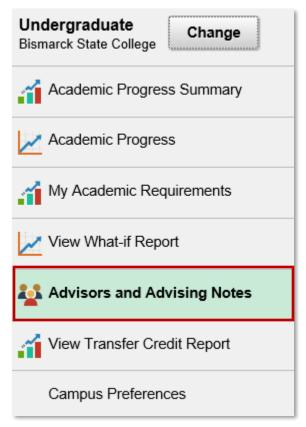
On your Student Homepage:

3. Click [Academic Progress] tile.

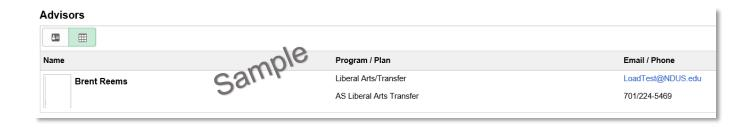


On the left-side menu:

4. Select [Advisors and Advising Notes].



Note: If active at multiple NDUS campuses, click [Change] to select the appropriate campus.



To locate your advisor's office use the staff directory.